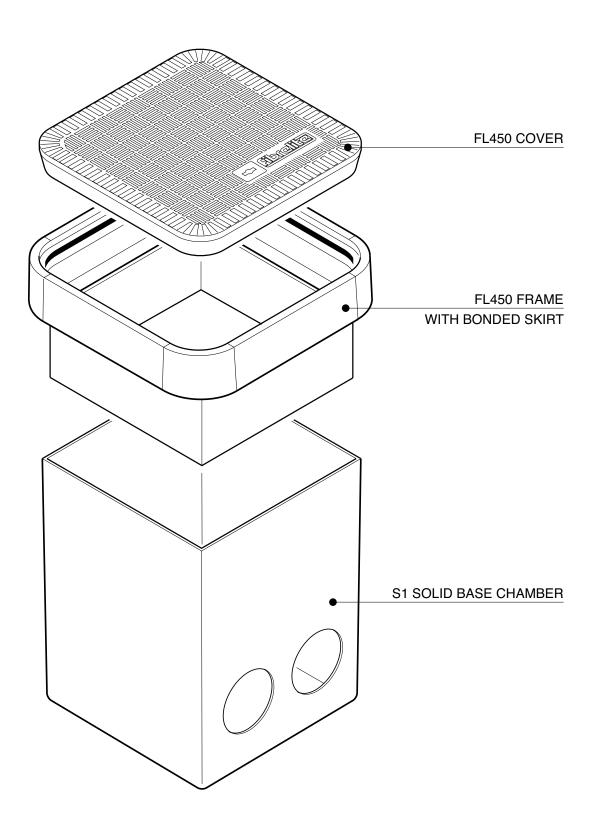


Electrical Drawpit 450mm square x 600mm GRP base chamber with a $\,$ 210mm deep skirt and square 450mm flat sealed cover.

For reference purposes only. This drawing is not a specification. Order against product code only. To enable continuous improvement of our products, the designs and specifications are subject to change without notice.



S1-3450-SKIRT Issue: 11/06/2016 Page: 1 of 4

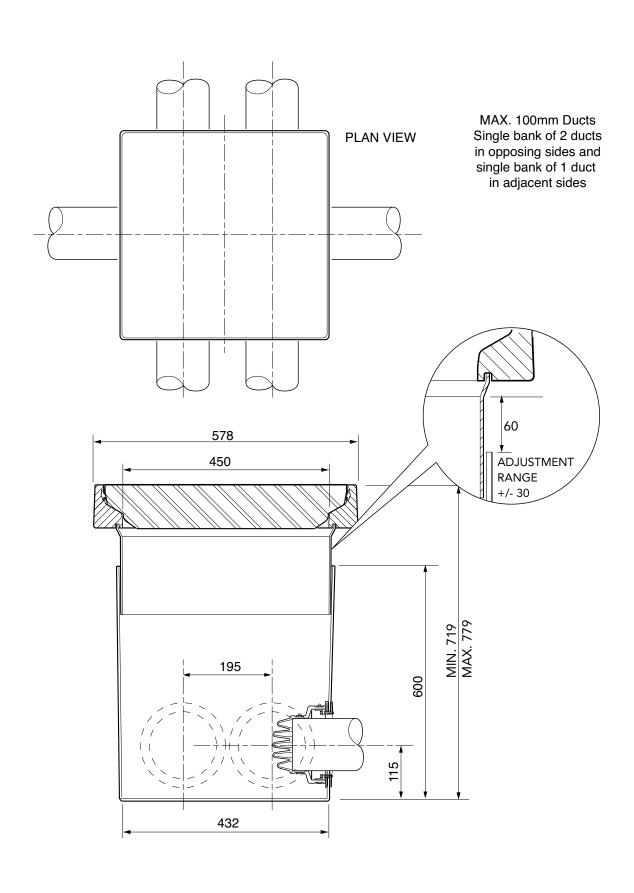


Electrical Drawpit 450mm square x 600mm GRP base chamber with a $\,$ 210mm deep skirt and square 450mm flat sealed cover.

For reference purposes only. This drawing is not a specification. Order against product code only. To enable continuous improvement of our products, the designs and specifications are subject to change without notice.



S1-3450-SKIRT Issue: 11/06/2016 Page: 2 of 4

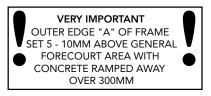


Electrical Drawpit 450mm square x 600mm GRP base chamber with a $\,$ 210mm deep skirt and square 450mm flat sealed cover.

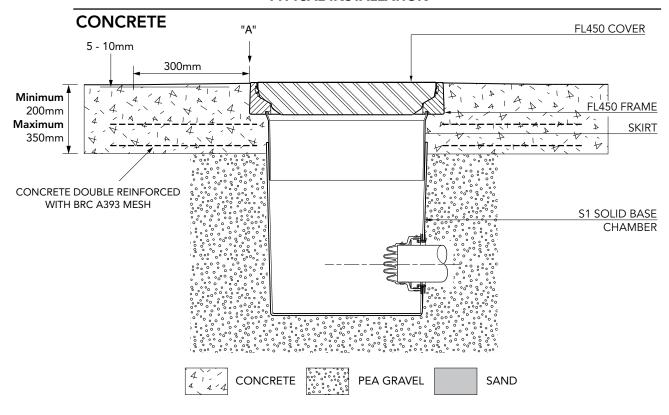
For reference purposes only. This drawing is not a specification. Order against product code only. To enable continuous improvement of our products, the designs and specifications are subject to change without notice.

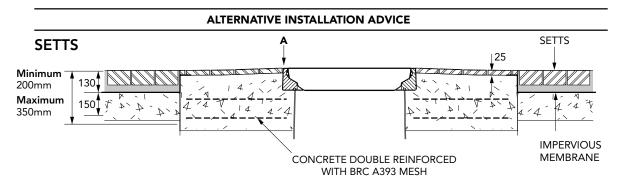
FIBRELITE

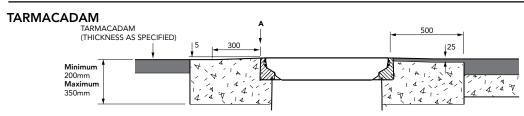
Page: 3 of 4 S1-3450-SKIRT Issue: 11/06/2016



TYPICAL INSTALLATION







Electrical Drawpit 450mm square x 600mm GRP base chamber with a $\,$ 210mm deep skirt and square 450mm flat sealed cover.

For reference purposes only. This drawing is not a specification. Order against product code only. To enable continuous improvement of our products, the designs and specifications are subject to change without notice.

FIBRELITE =

S1-3450-SKIRT Issue: 11/06/2016

Page: 4 of 4