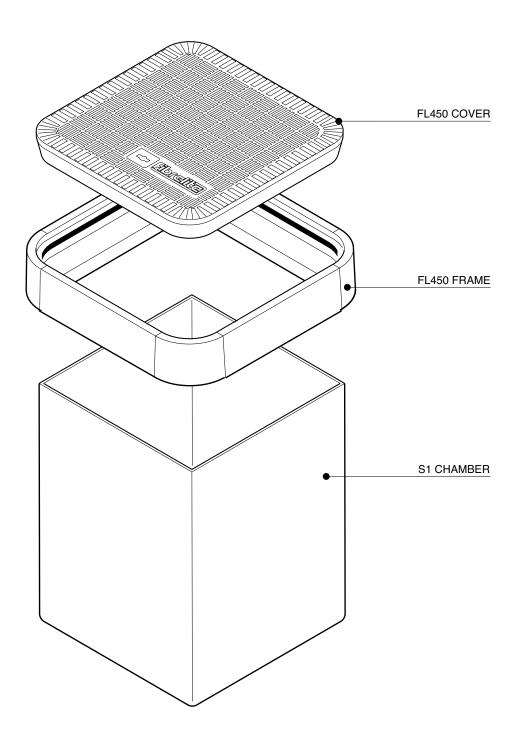


 $450 \mathrm{mm}$ square x $600 \mathrm{mm}$ deep solid base chamber with a square $450 \mathrm{mm}$ flat sealed cover and frame.

For reference purposes only. This drawing is not a specification. Order against product code only. To enable continuous improvement of our products, the designs and specifications are subject to change without notice.



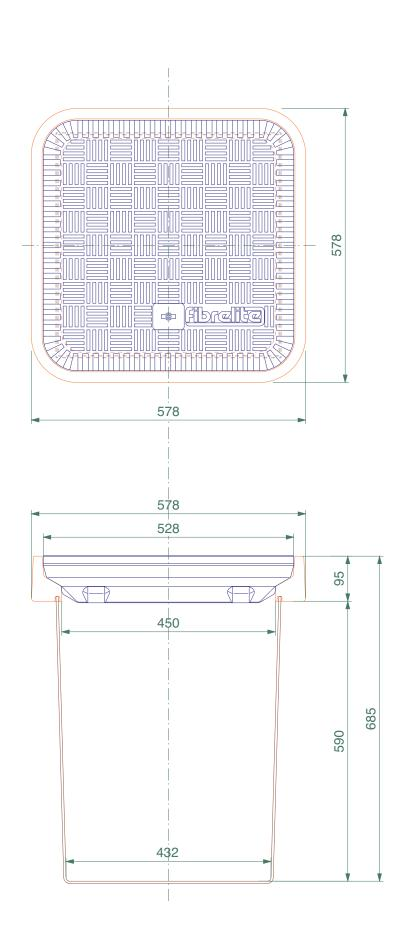


 $450 \mathrm{mm}$ square x $600 \mathrm{mm}$ deep solid base chamber with a square $450 \mathrm{mm}$ flat sealed cover and frame.

For reference purposes only. This drawing is not a specification. Order against product code only. To enable continuous improvement of our products, the designs and specifications are subject to change without notice.



S1-1450 Issue: 23/07/2014 **Page:** 2 of 4 © Copyright



450mm square x 600mm deep solid base chamber with a square 450mm flat sealed cover and frame.

For reference purposes only. This drawing is not a specification. Order against product code only. To enable continuous improvement of our products, the designs and specifications are subject to change without notice.



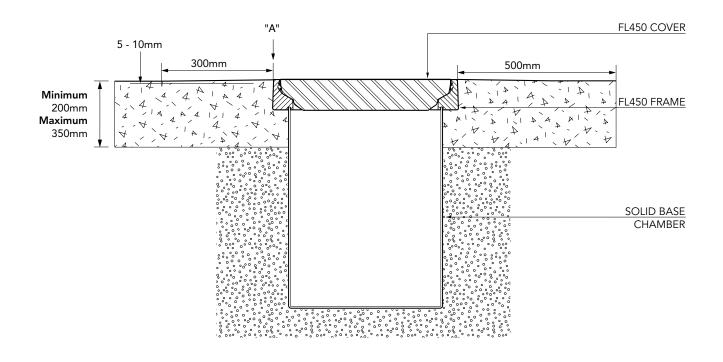
S1-1450 Issue: 11/06/2016 Page: 3 of 4

© Copyright



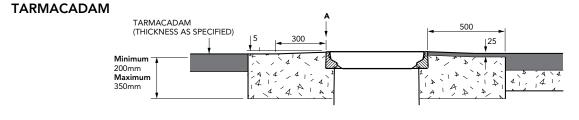
TYPICAL INSTALLATION

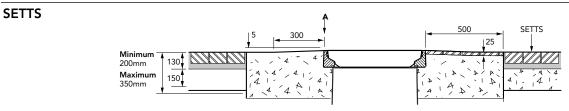
CONCRETE





ALTERNATIVE INSTALLATION ADVICE





 $450 \mathrm{mm}$ square x $600 \mathrm{mm}$ deep solid base chamber with a square 450 mm flat sealed cover and frame.

For reference purposes only. This drawing is not a specification. Order against product code only. To enable continuous improvement of our products, the designs and specifications are subject to change without notice.

FIBRELITE